

16/18/20s 3-WHEEL/4-WHEEL

ELECTRIC 48 VOLT 1600 / 1800 / 2000 kg (3200 / 3600 / 4000 lbs.)





CLARK REPOURE











### Highly Maneuverable, Easily Serviceable, Broadly Flexible, Extremely Dependable


Wet and uneven floors, and tight working environments are not a problem for the GTX 3-wheel or GEX 4-wheel trucks. Just enjoy the exceptional performance and maneuverability. Various options, like cabins or mini-levers, ensures that you will always have the right truck for your working conditions.

# CAXU The 90° turn steer axle on the GTX allows for

the tightest turn in the industry. Having the pivot point centered between both drive wheels while using dual motors, the GTX provides the tightest possible turn radius.

• Driving with remarkable acceleration, gradeability, and stability is always available with the GTX or GEX16-20s. Each motors' speed and direction is proportionally regulated by the steer tyre position. A ZERO TURN STEER AXLE enables 101% perfect turning radius on a GEX16-20s.

## Smooth Control + Easy Operation = **Operator Confidence & Optimum Comfort**





## GTX/GEX STANDARD FEATURES & BENEFITS



#### **HEAVY DUTY AC DRIVE MOTORS & AXLES**

- Fewer Parts & Minimum Wear = Less Downtime and Cost = Higher Return on Investment
- Enclosed
  Brushless
  Thermal protection
- Stall protection
  Suitable for wet applications
- Dual/powered reversing for tight turns

#### **REGENERATIVE & WET DISC BRAKES**

#### **■** Three Forms of Regenerative Braking

- Accelerator release. (Proportional to accelerator position)
- Change of direction. (Proportional to accelerator position)
- Service brake. (Foot Brake)

#### ■ Wet Disc Brakes

- Enclosed and oil cooled for smooth, quiet operation.
- Built with long life lining material.
- · Less downtime.



#### 100% AC SYSTEM

#### ■ High Performance

 Rivals IC truck performance in speed, acceleration and gradeability.

#### Auto Shut-Down

 Protects your investment. The motor temperature is always monitored, in case of overheating the motors performance will automatically be reduced.

#### ■ Battery Capacity

- GTX/GEX 16 can accommodate 500 Ah battery.
- GTX/GEX 18/20s can accommodate 625 Ah battery.

#### **Standard Equipment**

#### Wet Disc Brakes

- Single Aux Valve
- · Tilt Steer Column
- 90° Steer Axle GTX 101° Steer Axle GEX
- · Regenerative Braking
- · Superelastic Tyres
- · Hood Mounted Levers
- Vinyl Full Suspension Seat
- Hydrostatic Power Steering
- · Power Reversing Drive Motors
- OHG Mounted 12 Volt Head Lights
- Programmable, LCD Dash Display
  1000/ AC (drive and numer control)
- 100% AC (drive and pump control)
- Turn signal lamp (front)
- Back-up alarm
- Combination lamp (back)

#### **Optional Equipment**

- Side battery removal w/ Rollers
- Hi-Lo and Triplex uprights
- · Sideshifters
- · Double Aux Valves
- Cold Storage with Heaters
- Lights
- Cloth Full Suspension Seat
- Mini-Lever
- Mini-Joystick
- Various Cab-Versions
- · Fork positioner



#### **EASILY SERVICED**

 The rear control cover is held in place by two retainers for easy service access from a standing position. On board diagnostics allow servicing mechanic to check fault codes via display without service tool.



#### RUGGED UPRIGHT AND CARRIAGE

#### **■** Hydraulic Cushioning Valves

• Silent Staging Reduces Shock & Vibration.

#### ■ Nested I-channel Upright Rails

- · Robust and warp resistant design
- Smooth transitions between the upright stages
- · Wide vision window
- Nested & interlocked cold rolled rails for strength & stability
- Canted/angled totally sealed roller bearings friction free
- · 6- Canted carriage rollers are standard



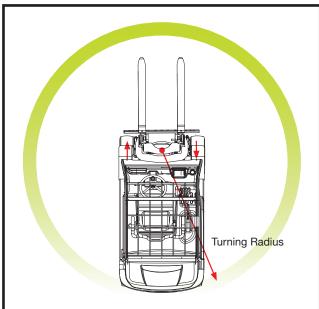
#### STABLE PLATFORM

#### **■** Low center of gravity

 low positioning of battery between the axles gives a low center of gravity for optimum stability.

#### **■** Speed control when cornering

· Reduces truck travel speed in turns.



## POWERED REVERSING DRIVE MOTORS & ZERO TURN STEER AXLE (on GEX)

#### **■** Pivot Point Between Drive Tyres

 Zero turn steer axle provides the tightest possible turning radius.

#### **■** Twin motor drive

 Provides added traction, especially on wet or uneven surfaces.

#### ■ Anti scuff protection

 Inside wheel power reverses in tight turn preventing scuffing of steer tyres like conventional 4-wheel trucks.

#### **■** Steering Sensor

• Relays steer tyre position to controller.



#### **INTERACTIVE LCD DASH DISPLAY**

#### **■** Fully Adjustable/Programmable

- The operator can select from 4 pre-set performance modes.
- Additional adjustments can be made to maximize performance in certain operations.

#### ■ Alarm codes

 Indicates the current alarm code and stores previous alarm codes for quick access.

#### **■** Password Protected

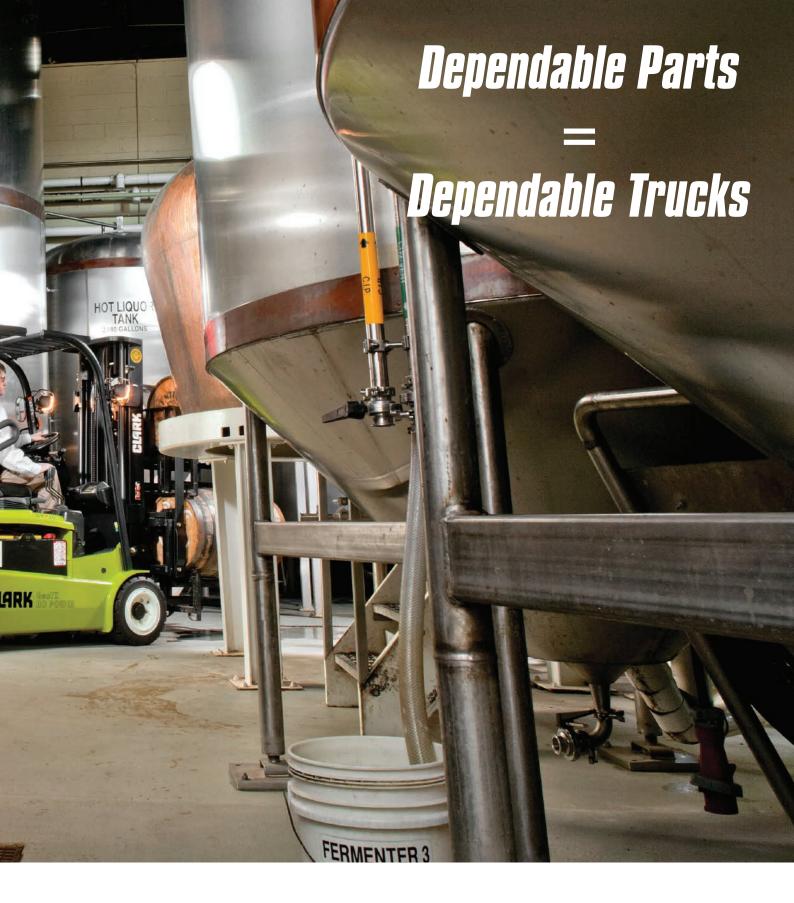
 Certain adjustments are password protected to allow only authorized operators to make adjustments.





We don't just build forklifts. As a company, we are also focused on providing our customers with the best possible technical service support and aftermarket parts available.

The CLARK PartsPRO® System is our industry-leading electronic parts and service documentation tool that provides dealers with a quick and accurate method of identifying parts for every CLARK forklift build since 1961. Parts Pro® ensures the availability of the most current technical information and has the unique capability to create parts manuals specific to your mixed CLARK fleet, making it simple



to positively identify and order the correct part(s) from your local CLARK dealer. The right CLARK part - The First Time, Every Time.

 Even though our business starts with a quality, cost effective product, our organization understands that it is the support and service that help keep your business running at peak efficiency.



Официальный дилер: ООО «Форклифт»

Тел./факс: (499) 951-79-99 (многоканальный)

Екатеринбург: (343) 344-00-22; Пермь: (342) 294-40-49 Челябинск: (351) 211-54-25; Тюмень: (345) 238-28-26

E-mail: sales@forklift.ru, Web: www.forklift.ru

Skype: forklift-ural

## BUILT TO LAST.



#### **CLARK EUROPE GMBH**

Neckarstraße 37 · D-45478 Mülheim an der Ruhr Tel: +49 (0)208-37 73 36-0 · Fax: +49 (0)208-37 73 36-36 Info-europe@clarkmheu.com · www.clarkmheu.com

GTX/GEX16-20S